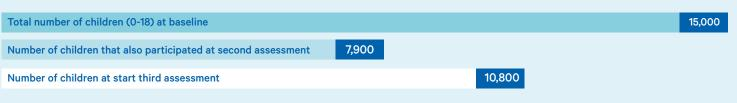
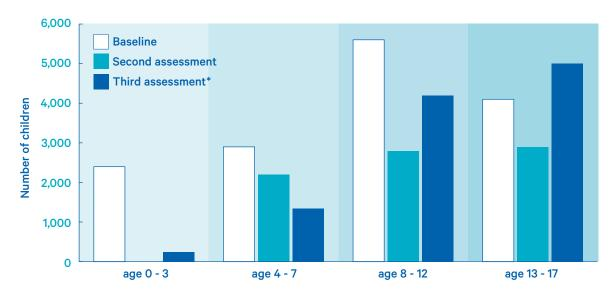
lifelines children

Since 2006 Lifelines participants have cooperated in a wide variety of assessments that make our data collection as broad and varied as it is today. The Lifelines cohort also includes children. This data overview provides information on the number of children (up to and including age 17) from whom we collected data.

general information children in cohort





* The numbers at third assessment indicate the approachable children. Additionally we started a new data and biomaterial collection in babies and their parents for an additional study. This baby cohort is included in the age category 0-3 years of the third assessment.

questionnaire data

baby (baseline)



Diaper rash: 36% Breast-fed: 81% pet allergy (2nd assessment)



390 children with a pet allergy; of which 52% do have a pet

divorced parents



 Baseline
 New cases 2nd assessment

 8-12
 500
 400

 13-17
 420
 340

child bullied at school or street

	Baseline	New cases 2nd assessment				
8-12	440	170				
13-17	190	30				

primary school

	Baseline	New cases
		2nd assessment
Grade retention in primary school	1,100	180
Grade skipping in primary school	400	60

about this page

The data examples on this page are meant to provide insight into the wide variety of information gathered at Lifelines. Aside from these examples, information on many more topics are available; e.g. vaccinations, sports, electronics usage, education level, physical activity or nutrition. Furthermore, we offer two possibilities to enrich the already collected data:

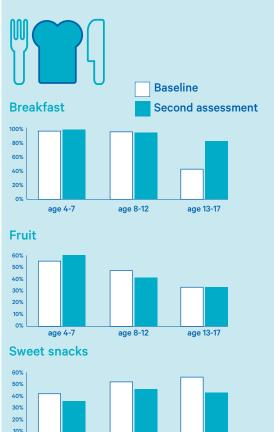
- 1. through data linkage with other sources, like Statistics Netherlands (CBS) and
- through additional data collection via questionnaires and/or samples.
 For more information please contact us:

research@lifelines.nl.

substance use (baseline, 13-17 years old)



	Answered by parents	Answered by child		
Alcohol (ever)	40.0%	58.4%		
Drugs (ever)	2.3%	6.3%		
Smoking (ever)	-	32.5%		
Smoking (daily)	6.5%	6.8%		



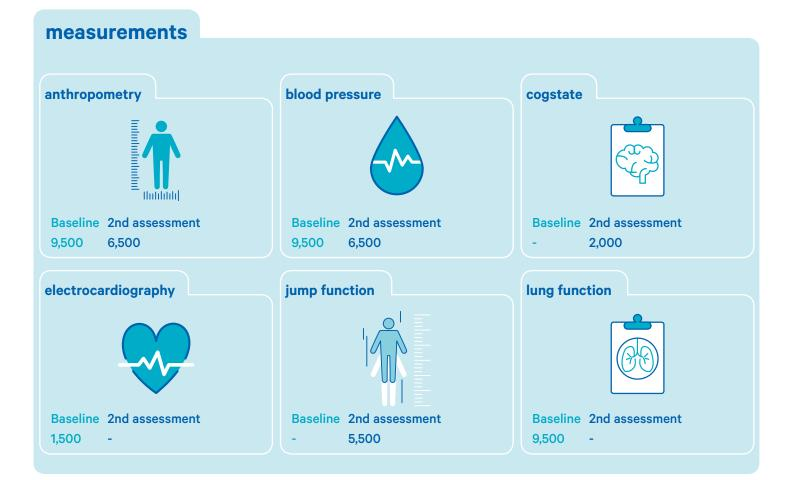
age 8-12

age 13-17

food (all days of the week...)

09

age 4-7



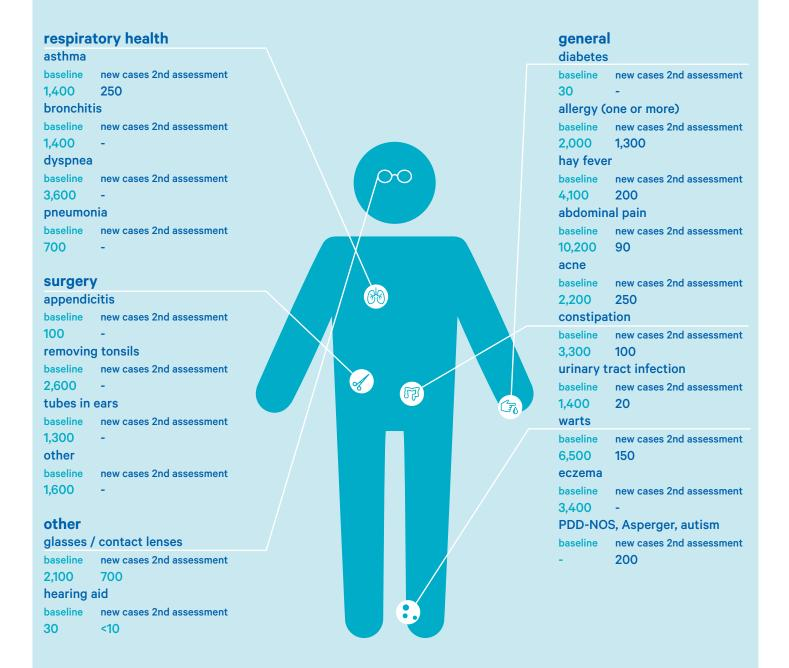
samples

All samples are stored at -80 °C. This is not a complete overview of all samples collected. If you are interested in (collecting) other samples you can contact us at research@lifelines.nl.

plasma samples (blood)			serum samples (blood)		timed overnight urine samples from children			
8-12 years old 13-17 years old	Baseline 25,500 37,500	2nd assessment 20,500 17,500	8-12 years old 13-17 years old		2nd assessment 6,500 6,500	8-12 years old 13-17 years old	Baseline 39,000 29,000	2nd assessment 10,500 3,500
24h urine from	n childrei	,	feces					
8-12 years old 13-17 years old	Baseline 4,500 3,500	2nd assessment 0 3,000	8-12 years old 13-17 years old		2nd assessment 550 250			

lifelines - frequency of disease occurence

These numbers are exclusively based on questionnaire data from child Lifelines participants, from 2006 till 2019 (± 15,000 child participants). Not every question was repeated in follow up questionnaires. Therefore, newly reported cases are not always available (-). More detailed info on disease prevalence and multimorbidity are available on request.



* Most questions asked during 2nd assessment refer to whether the participant experienced the health issue in the last 12 months prior to filling in the Lifelines questionnaire.

